Navigating Michigan DataHub MSDS Tools and Features

Laura Caballero, Sr. Integrations Data Analyst Tony Howard, Sr. Database Analyst

2024 MSUG - Michigan Skyward User Group November 20, 2024



Agenda: Navigating Michigan DataHub MSDS Tools and Features

- MSDS functionality for student data reporting
- Error checker process
- MSDS reports library
- Validating and troubleshooting data



MiDataHub & CEPI Collaboration

- The Michigan DataHub collaborates with CEPI, school districts, and SIS vendors to support student data collection compliance.
- Features include data quality alerts, an error checker, MSDS reports, and XML extracts aligned with CEPI schemas.
- These partnerships streamline data integration and enhance reporting and data verification between MiDataHub, SIS, and MSDS.







MSDS Features in MiDataHub

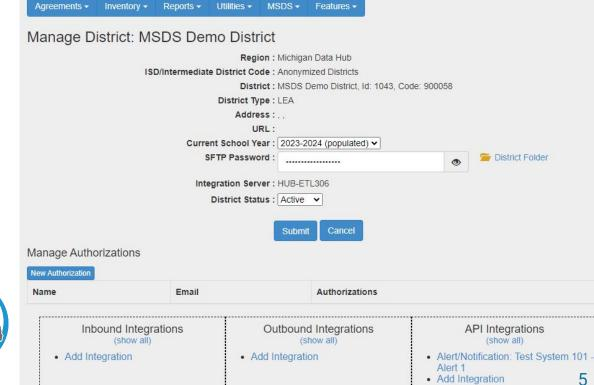
- View MSDS errors in near real-time
- Voluntary for SMS
- An additional view of student data
- Loads of reports
- Weekly Workgroup Meeting / Workshop
- Supporting documentation





Michigan DataHub Vocabulary

- <u>LaunchPad</u> SSO landing page
- The Cockpit the platform
- The ODS or DS the data
- The Hub short speak for your district's cockpit
- Extracts various reports that can be generated from the Cockpit



Hello laura.caballero@kresa.org! Log off



MICHIGAN

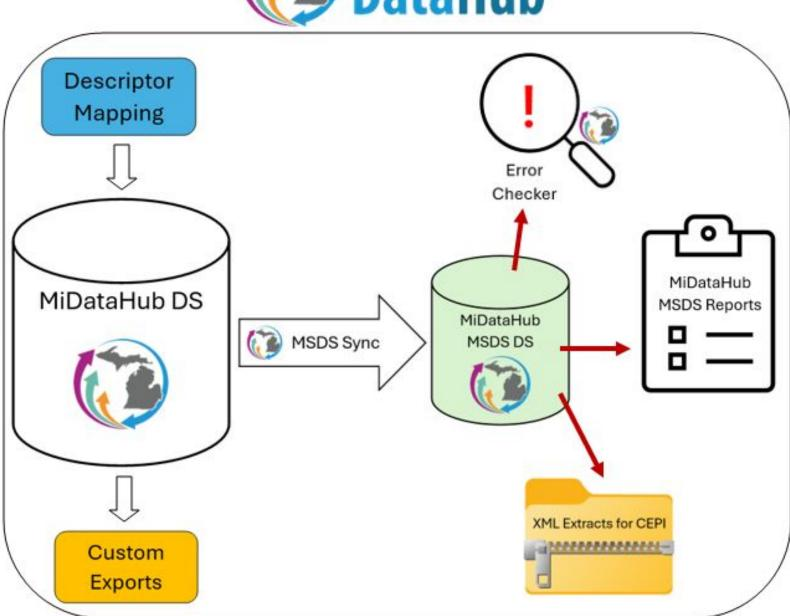
Data Hub > Anonymized Districts > MSDS Demo District

MiDataHub Interactive MSDS Flowchart





Ed-Fi API



Error Checker Process



The MSDS Error Check process in MiDataHub is crucial for identifying and helping you with correcting errors in district data.

Example:

When the Operating District is a LEA District and the Student Residency contains one of the following codes (08, 09 14, 15), the Operating District Number must be the same as the Resident LEA Number.



MSDS Reports Library



- Data Quality Reports
 - Pupil Accounting Reports
 - MSDS Reports

Custom Exports

State Reporting Extracts



Data Scrubbing



VS





Validating and Troubleshooting Data

Does the data make sense?

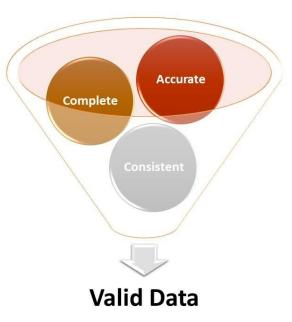
- Is it consistent with previous certified collections?
- Compare it with certified MSDS Reports.

Is the data complete?

- Continue collecting SNE data after count day.
- Cross reference all students and FTE between systems.

Is the data accurate?

- Compare data across all systems.
- Look for anomalies or discrepancies.





Q&A and Next Steps

How to Activate the MSDS Feature

Navigate to: www.miservicedesk.com
Create a ticket requesting MSDS Feature
Activation for your district



Application Support

The Michigan Data Hub is a collaborative, statewide effort to address the challenges in managing and using school data by creating an ecosystem where information is exchanged between the large number of disconnected data systems used by schools.

MiDataHub Support





Michigan DataHub Newsletter

www.midatahub.org







Laura Caballero: <u>laura.caballero@kresa.org</u>

Tony Howard: tony.howard@kresa.org