
Unlock the Magic: Understanding the Power of the Michigan Data Hub Now that your data has been transferred to the datahub, how do you see it and verify it





## Introduction Melissa Tront Senior Integration Analyst MiDataHub

Hey, I'm Melissa, your Senior Integration Analyst at MiDataHub. Approaching almost a year with the team, I bring over 16 years of education and database mastery, previously orchestrating data wizardry at St. Joseph County ISD. Today, we're peeling back the layers to explore the hidden wonders of MiDataHub. Ready for the journey?


Why Invest Your Time? What Distinguishes This **Presentation?** 



- Take a spin through District
  - Reports in the Cockpit
- Master the art of checking for data
  - quality issues
- Learn to use dashboards to verify data

"You can have all of the fancy tools, but if [your] data quality is not good, you're nowhere."

—Veda Bawo, Data Governance Advisory at JLL **Technologies** 



# Where on earth should I begin?



You've got the data, now let's make sure it's running like a well-oiled machine. The cockpit is where all the action happens, but before we get there, let's double-check that you've got your login credentials good to go!

# Available Reports

	Management Portal	Export Manager					
Michigan Data Hub > Anonymized Districts > 2024 Training District	Hello melissa.tront@kresa.org! Log off	Manage Export Sets					
District Reports							
Cockpit Usage		Export Set Name	Date Created				
Outbound Integration Reports		Add New Export Set					
Data Hub Performance		Manage Query Bank					
Data Quality		Manage Query Tags					
MSDS-General		Select Query Tag					





Michigan Data Hub > Anonymized Districts > 2024 Training District

## **District Reports**

Cockpit Usage

**Outbound Integration Reports** 

Data Hub Performance

Data Quality

MSDS-General

## Let's Start with District Reports

Data Quality Reports: The Inside Scoop

AT-A-GLANCE Provides an overview of students in the hub categorized by program, race, and food service, with clickable links for further details.

EEM ENTITY MAPPING Comparing ODS and EEM data for districts and schools.

**ROLE VALIDATION** authorizations.

This report displays the staff classification of users imported by your SIS, useful for MiLearn

# At a Glance Report

	1 of 2	>		Ŭ	$\bigcirc$	100%	~		G			Find   Next	
	At-A-G Date Range: 7			ort fo	r 2024	Train		trict Execution: 3/28	3/2024 12:22:	37 PM		Total pa	iges: 2
Education Organization Id	State Identificat Code	ion	Stude Coun		Parent	t Count	Course Count						
900048	900048		<u>469</u>		<u>756</u>		852						
Program Name	9			Total Stude	nts	Racial	/ethnic b	reakdown		Total Studer	nts	Hispanic/La	atin
Special Education	on			<u>53</u>		Americ	an Indian	- <mark>A</mark> laska Na	ative	<u>4</u>		<u>0</u>	
Supplemental N	utrition Eligibili	ty		<u>254</u>		Asian				4		<u>0</u>	
Title I Part A				<u>60</u>		Black -	African Ar	nerican		<u>16</u>		<u>0</u>	
÷				Total		Other				28		<u>0</u>	
Food Services	Eligibility			Stude	nts	White				<u>421</u>		<u>0</u>	
Student is eligible for current school		l/ <mark>milk</mark> pi	rogram	<u>229</u>		Progra	am Partic	ipation			Total Stud		
Student is eligible	e for reduced-p		eal	<u>25</u>		3060-5	Section 31a	At Risk			409		
program for curre	int school year												



## SPILL THE TEA ON YOUR FINDINGS

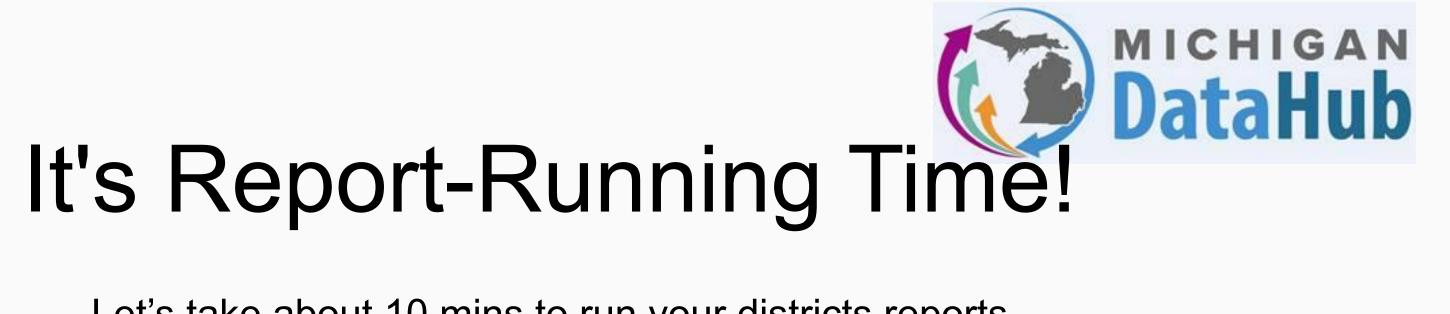


	Ľ		
1	μ		

Let's take about 10 mins to run your districts reports





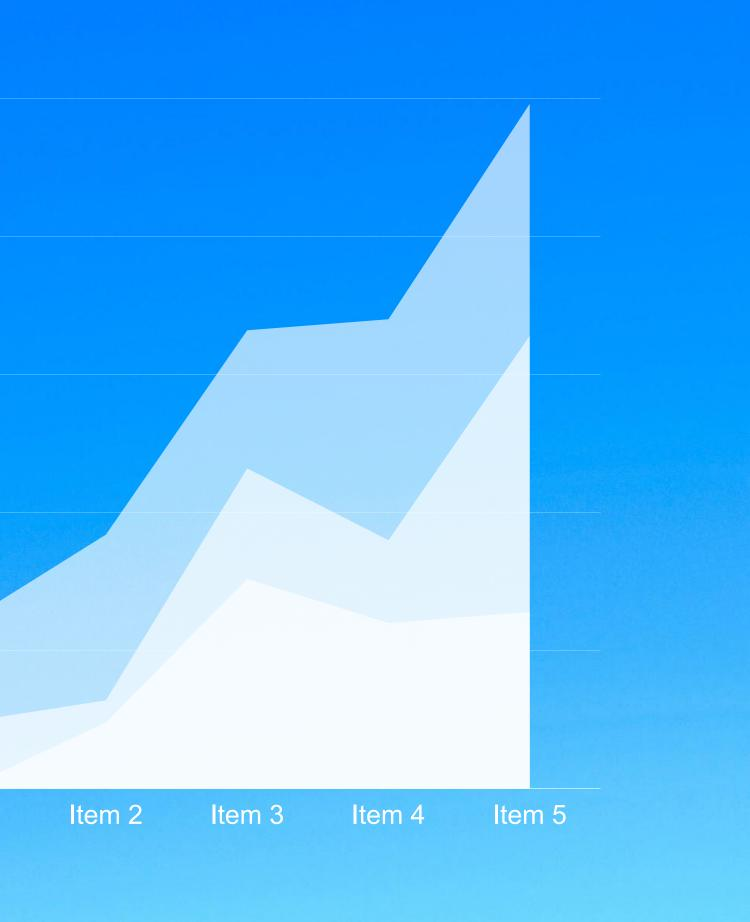




How's Your Data Looking?



Every now and then, we crave an extra data fix Let's sail into the uncharted waters of custom exports!



125

100

75

50

25

0

Item 1

### Export Sets That are Ready to $(\mathbf{j})$ MANAGE CUSTOM SELECT QUERY TAG ()1 ()2EXPORTS

You can find it under the Reports section.

03

## **CREATE EXPORT SET**

Sit back and let the magic unfold as all pre-built templates in the set are loaded.

()4




- Take your pick from the handy
- drop-down menu of
- categorized export bundles.

## SELECT AN EXPORT TO EXECUTE.

- If you're feeling spicy, give that
- pre-written query a makeover!

# Get Playful with These Queries!

0001 0100



## DATA FRESHNESS QUERY

A Comprehensive List of Ed-Fi Tables: Creation Date, Record Count, and Last Update



STUDENT CHARACTERISTIC VERIFICATION

0110 0000 0011

0000 00

0011 0000 0000 0

**ΔΑΤΑ** 

0000 0011

0111 0111 0

Check out these Student Programs, Including Special Education and Economic Disadvantage






## MSDS ENROLLMENT VALIDATION

Throw your worries aside! MSDS component validations are at your fingertips, anytime!

Let's take about 10 mins to run your districts reports











# It's time to decide who gets to join you in the cockpit!



## Roles in the Cockpit

SORRY, NO SHORTCUTS ALLOWED. THIS TASK MUST BE TACKLED MANUALLY.



Y TECHNICAL CONTACTS HOLD THE POWER TO ADD NEW USERS TO THE MIX.

CALLING DATA **EXPERTS TO SWIFTLY** CRAFT PRECISE **REPORTS**. ELEVATE OUR DATA PROFICIENCY **TOGETHER!** 



LET'S BRAINSTORM WHICH **POSITIONS IN** YOUR DISTRICT COULD USE THESE REPORTS TO THEIR ADVANTAGE.



## **Application Support**

The Michigan Data Hub is a collaborative, statewide effort to address the challenges in managing and using school data by creating an ecosystem where information is exchanged between the large number of disconnected data systems used by schools.

MiDataHub Support

Introducing Our Help Desk Portal

https://miservicedesk.com





# Need a helping hand when you return home?

Encountering Challenges with Any Export Set? Share the Details for Swift Resolution. Your Input Matters!

